FR300WD Coffee Trailer

Specification

Model:	FR300WD
Dimensions:	300*200*230cm
Color:	RAL6018
Window:	Concession windows, with gas struts & LED lights
Electrical:	110V/60HZ
Material:	Exterior wall: Cold-rolled steel Insulation: 25mm Black cotton Interior wall: ACM Workbench: 201 stainless steel Floor: Non-slip aluminium checkered floor
Trailer Accessory:	88cm safety chain Trailer hitch ball Trailer coupler Trailer stabilizers Heavy-duty trailer jack with wheel Flip down stainless steel serving shelf Door stop 7 pin trailer connector Air conditioner
Electrical System:	Electrical panel board Circuit breaker Power sockets Generator receptacle with cover
Lighting:	Interior LED light bars Side lights Trailer tail lights & red reflectors License lights
Water Sink Kits:	3 compartment water sink with splash guard Hand sink Commercial faucets for cold & hot water Floor drain

Water Supply System:	24V water pump 25L plastic clean water tanks 25L wastewater tanks
Kitchen Equipment:	Front stainless steel workbench with cabinets Rear stainless steel workbench with back splash Commercial espresso machine Coffee grinder Ice maker 1.2m under-counter fridge Soft-serve ice cream maker Rolled ice cream machine Sugarcane juicer machine Stainless steel wall shelf
Warranty:	1 year warranty for free

For more information on this trailer model, such as size options, pricing, standard configurations, customization and upgrades, production time, delivery terms, etc., please email **sales@etofoodcarts.com**. Our sales agent will **contact** you within a day or even sooner to address any inquiries you may have.



Details







- Side - - Side - - Side -







- Rear - - Tail Lights - - Inside -







- Inside - - Inside - - Inside -







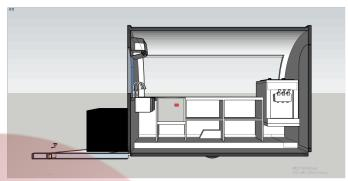
-Coffee Making Machines -

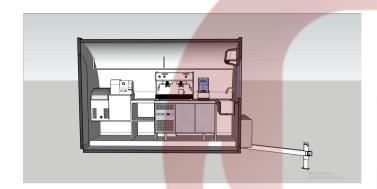
- Sinks -

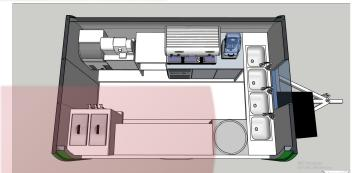
- Water Tanks -

Design









etodevice